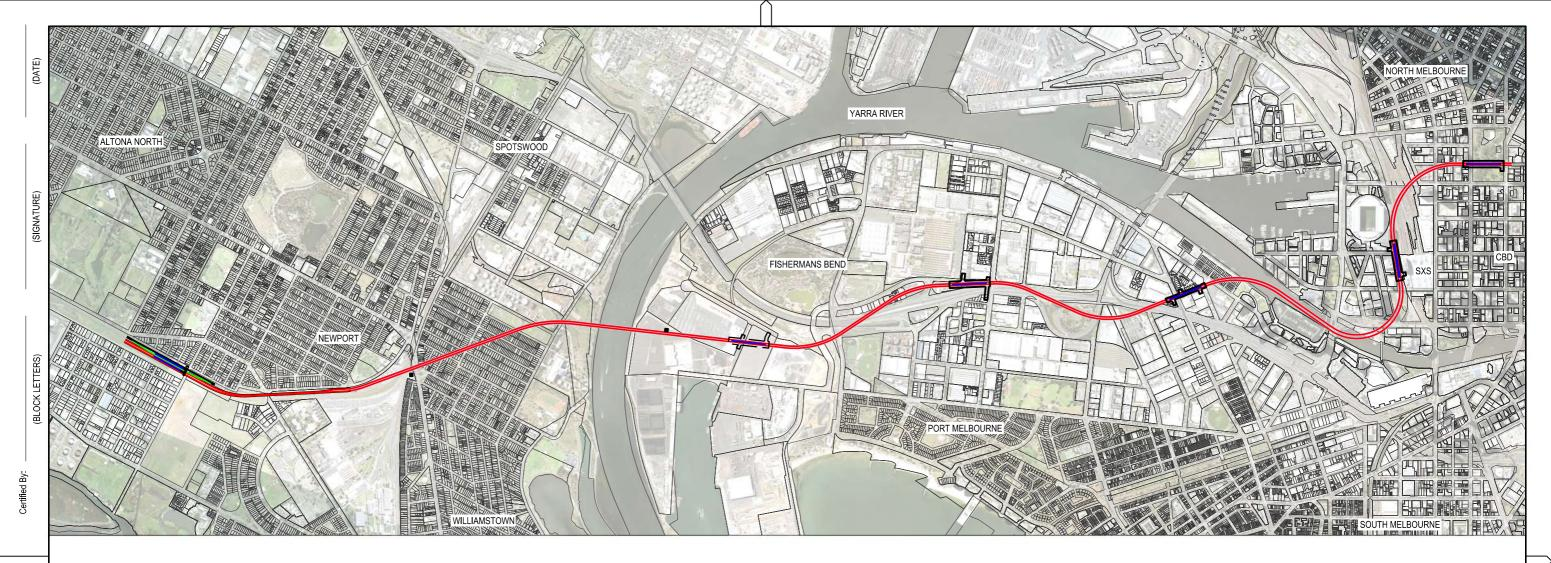


c. Long Plot Shortlisted Options

aurecon Leading. Vibrant. Global.



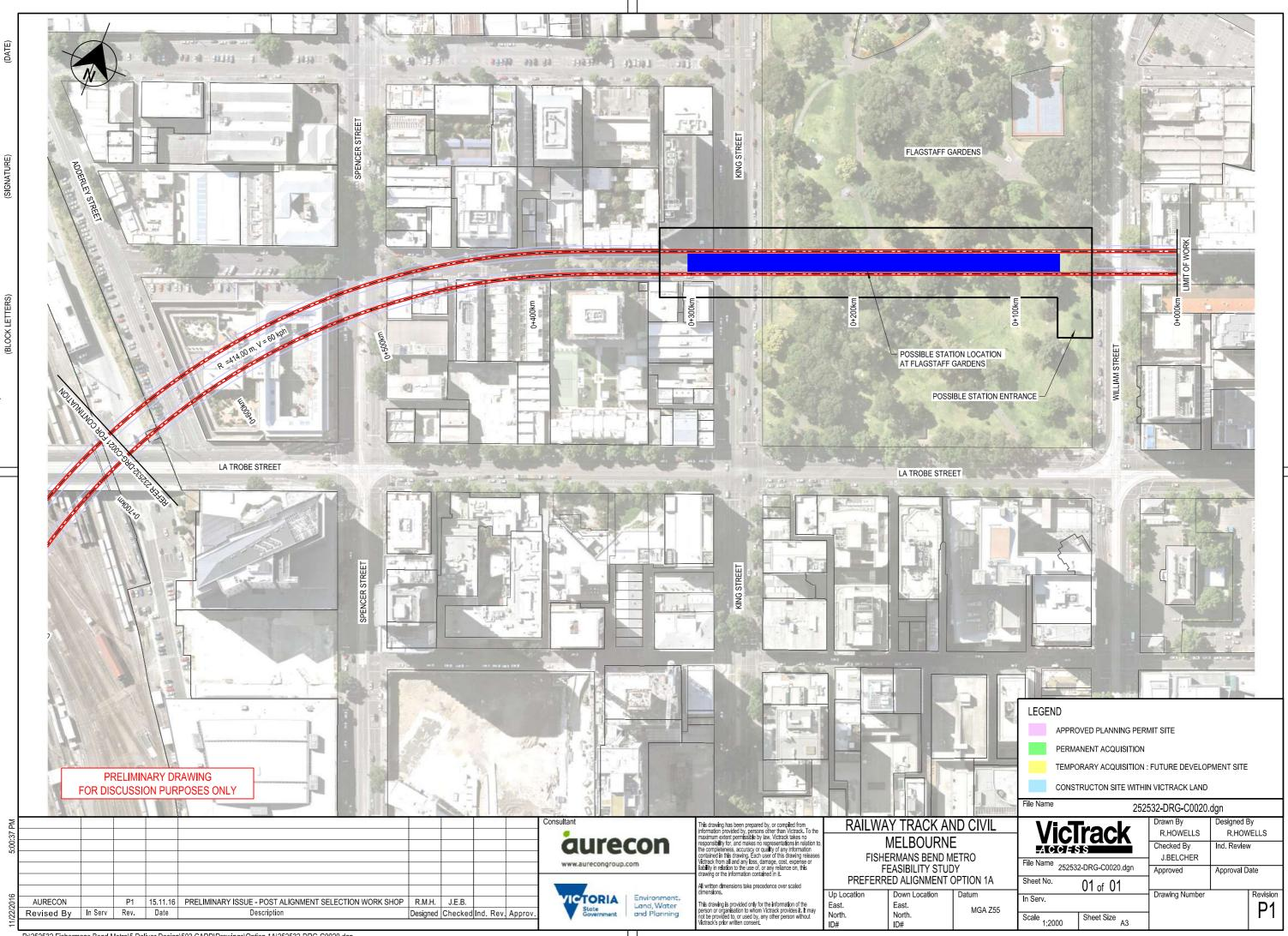
FISHERMANS BEND METRO PREFERRED ALIGNMENT - OPTION 1A COVER SHEET AND DRAWING INDEX

252532-DRG-C0019 - PREFERRED ALIGNMENT OPTION 1A (COVER SHEET) 252532-DRG-C0020 - PREFERRED ALIGNMENT OPTION 1A (SHEET 1) 252532-DRG-C0021 - PREFERRED ALIGNMENT OPTION 1A SHEET 2) 252532-DRG-C0022 - PREFERRED ALIGNMENT OPTION 1A (SHEET 3) 252532-DRG-C0023 - PREFERRED ALIGNMENT OPTION 1A (SHEET 4) 252532-DRG-C0024 - PREFERRED ALIGNMENT OPTION 1A (SHEET 5) 252532-DRG-C0025 - PREFERRED ALIGNMENT OPTION 1A (SHEET 6) 252532-DRG-C0026 - PREFERRED ALIGNMENT OPTION 1A (SHEET 7) 252532-DRG-C0027 - PREFERRED ALIGNMENT OPTION 1A (SHEET 8) 252532-DRG-C0028 - PREFERRED ALIGNMENT OPTION 1A (SHEET 9) 252532-DRG-C0029 - PREFERRED ALIGNMENT OPTION 1A (SHEET 10) 252532-DRG-C0030 - PREFERRED ALIGNMENT OPTION 1A (SHEET 11) 252532-DRG-C0031 - PREFERRED ALIGNMENT OPTION 1A (SHEET 12) 252532-DRG-C0032 - PREFERRED ALIGNMENT OPTION 1A (SHEET 13) 252532-DRG-C0033 - PREFERRED ALIGNMENT OPTION 1A (SHEET 14) 252532-DRG-C0034 - PREFERRED ALIGNMENT OPTION 1A (SHEET 15) 252532-DRG-C0035 - PREFERRED ALIGNMENT OPTION 1A (SHEET 16)

~							-		-			-	-		
H AV										Consultant		This drawing has been prepared by, or compiled from information provided by persons other than Victrack. To the	RAILWA	AY TRACK AN	ND CI
0.03.4										aure	on	information provided by, persons other than Victrack. To the maximum extent permissible by Jaw, Victrack takes no responsibility for, and makes no representations in relation to, the completeness, accuracy or quality of any information	,	MELBOURN	E
÷										www.aurecongroup.c		contained in this drawing. Each user of this drawing releases Victrack from all and any loss, damage, cost, expense or		ERMANS BEND M	
										in the second second		lability in relation to the use of, or any reliance on, this drawing or the information contained in it.		EASIBILITY STUE	
.0											_	All written dimensions take precedence over scaled dimensions.	Up Location	Down Location	Datum
501	AURECON		P1	15.11.16	PRELIMINARY ISSUE - POST ALIGNMENT SELECTION WORK SHOP	R.M.H.	J.E.B.			VICTORIA	Environment, Land, Water	This drawing is provided only for the information of the person or organisation to whom Victrack provides it. It may	East.	East.	
11/2	Revised By	In Serv	Rev.	Date	Description	Designed	Checked	dInd. Rev.	Approv.	Government	and Planning	not be provided to, or used by, any other person without	North.	North.	M
30/												Victrack's prior written consent	ID#	ID#	
	P:\Infrastructure\Pr	oject Work	\252532 - I	Fishermans	Bend Metro\3 Project Delivery\CADD\Drawings\RLS\Option 5\252532-DRG-	C0019.dgn									

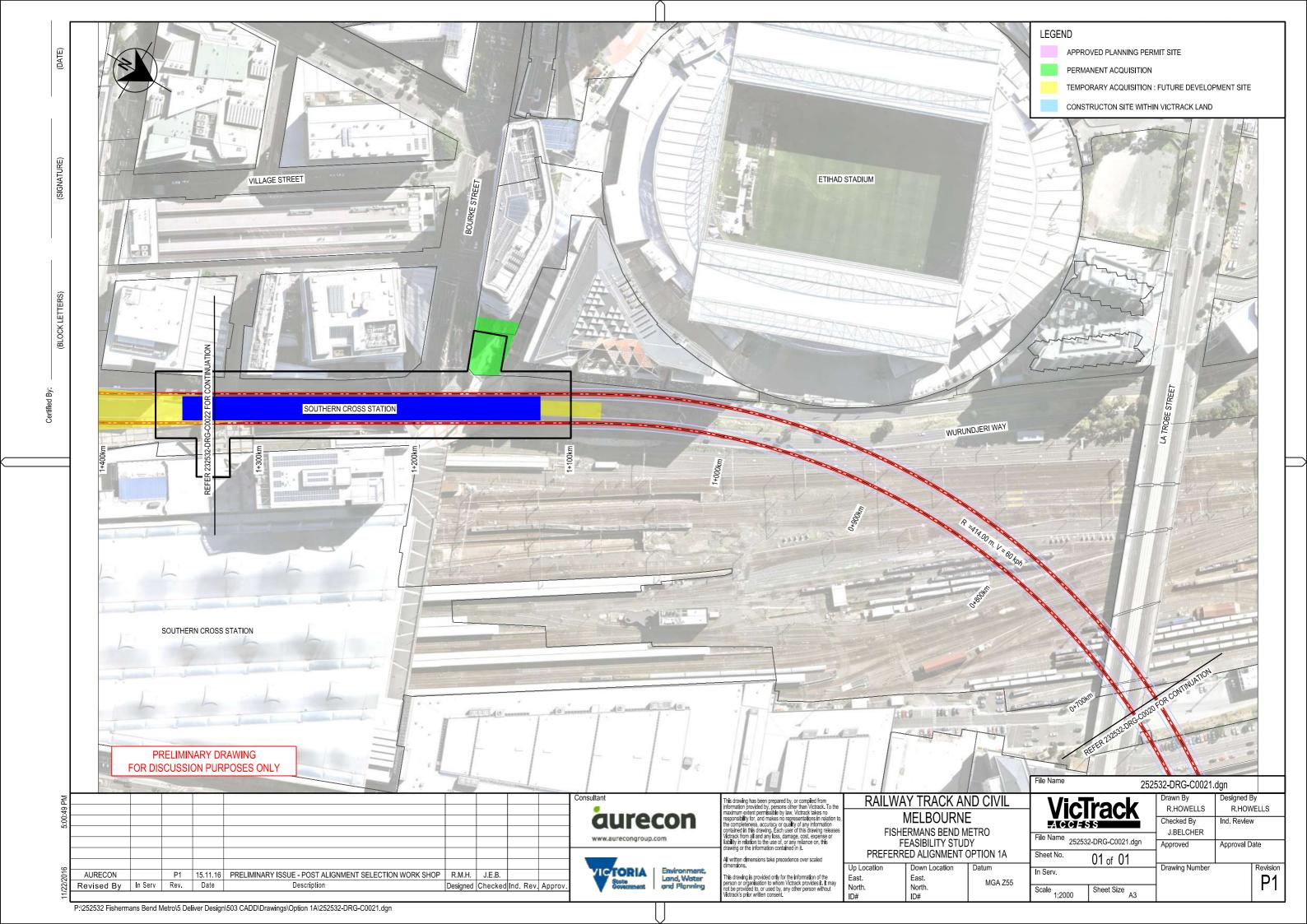
PRELIMINARY DRAWING FOR DISCUSSION PURPOSES ONLY

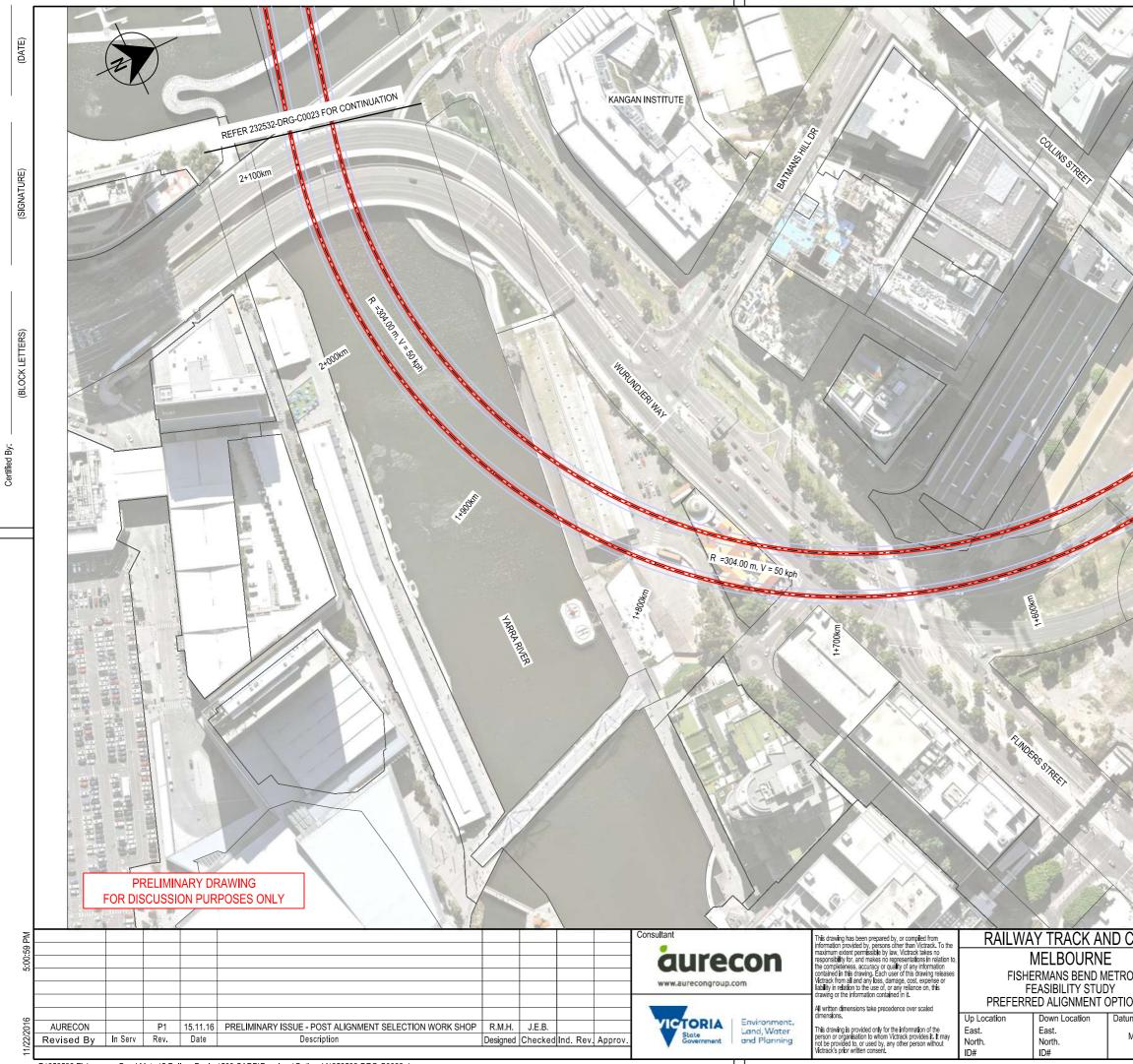
	File Name	252	532-DRG-C0019.	dgn	
CIVIL	Vic	rack	Drawn By R.HOWELLS	Designed E R.HOW	-
0		S S	Checked By J.BELCHER	Ind. Reviev	v
	25253	2-DRG-C0019.dgn	Approved	Approval D	ate
ON 1A	Sheet No.	01 of 01			
um	In Serv.		Drawing Number		Revision
MGA Z55	Scale N.T.S.	Sheet Size A3	-		PI



P:\252532 Fishermans Bend Metro\5 Deliver Design\503 CADD\Drawings\Option 1A\252532-DRG-C0020.dgn

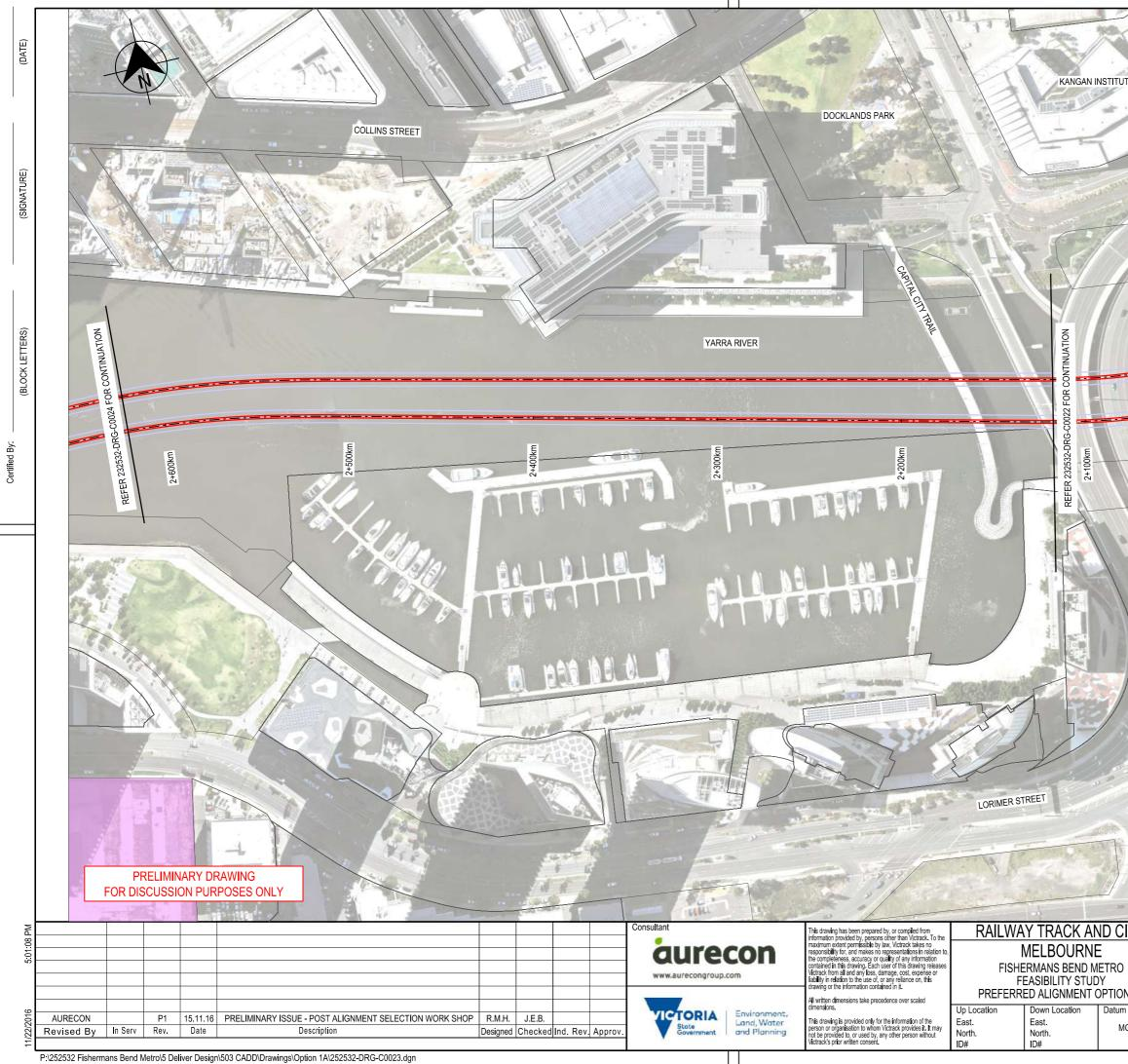
Â Certified



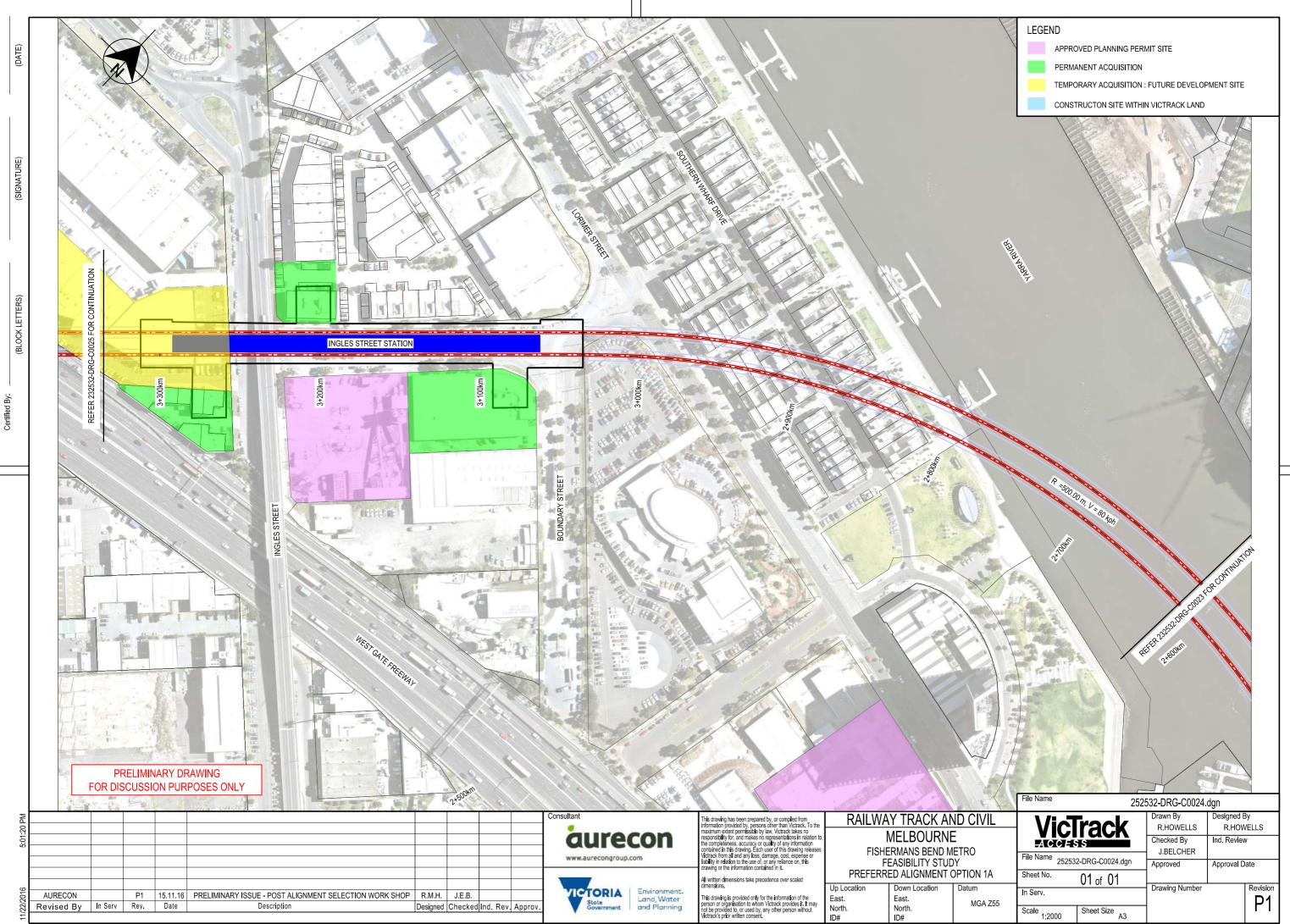


P:\252532 Fishermans Bend Metro\5 Deliver Design\503 CADD\Drawings\Option 1A\252532-DRG-C0022.dgn

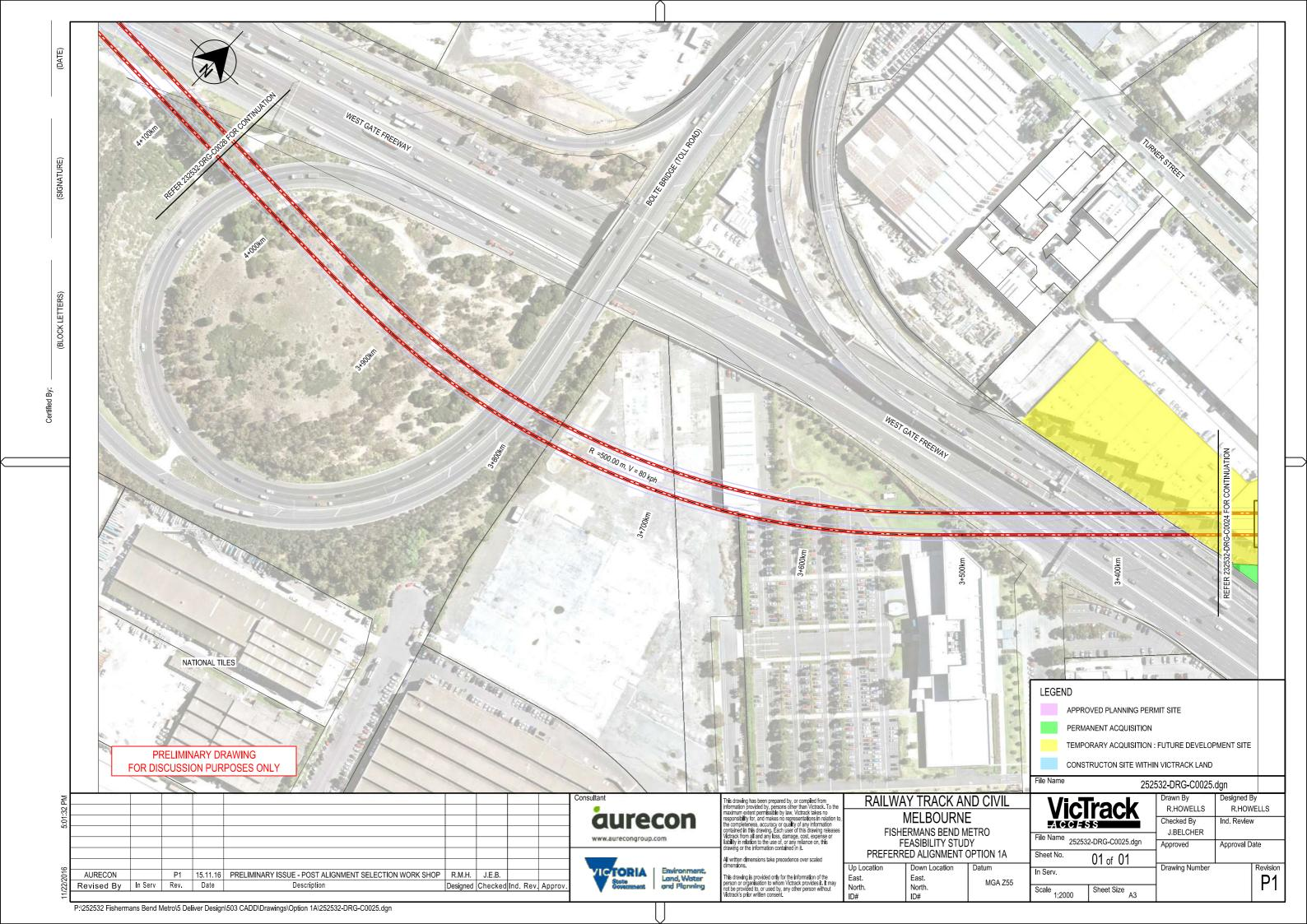
	1				1		SKIS M		
27	1.1				S.			/	
	11				1	2	11	/	
4	16	11				1			
~!!//					\mathbf{X}	1		5	
		1	$\langle \rangle$	$\langle \rangle$	245	\parallel			
		$\langle \rangle$	>	NOLIVI					
S	14		\propto	$\langle \rangle$	LOP CONT		LETER SECTOR	40	
\mathbf{i}	165					003-94C	1280	10	
				Ľ			SEEL SIST	у Х	
			5/		\checkmark	P	V		
						4			
1						1.1			
		M			11400p+1	×.			
1					16	E		/	
IF				\checkmark			47.		
			1		200		9		
			//	1	\wedge		8	8	
		193107	1 1 3	1 11		500			
	UNION UNION		1	1	1.				
	UMOS*1		11	$\langle \rangle$					
1	1400SX1								
i	UNDOGATU	ł							
ł	SUNDER T								
	SUNOS*1								
	SUND SAL								
	SUNDER T								
	SUNDER T								
	SURGEST .								
	anosari								
	LEGEN								
	LEGEN	APPROV							
	LEGEN	APPROV PERMAN	IENT ACQ	UISITION			PMENT SITE		
	LEGEN	APPROV PERMAN TEMPOR	IENT ACQ	QUISITION			PMENT SITE		
	LEGEN	APPROV PERMAN TEMPOR	IENT ACQ	QUISITION QUISITION	: FUTURE E IN VICTRAC	k land C0022.	dgn		
VIL	LEGEN	APPROV PERMAN TEMPOR CONSTR	IENT ACQ ARY ACQ UCTON S	DUISITION DUISITION BITE WITH 252	: FUTURE [IN VICTRAC	K LAND		Зу	
VIL	LEGEN File Name	APPROV PERMAN TEMPOR CONSTR			: FUTURE I IN VICTRAC 532-DRG- Drawn By R.HOW Checked	K LAND C0022. ELLS	dgn Designed E	By VELLS	
	LEGEN File Name	APPROV PERMAN TEMPOR CONSTR	IENT ACQ IARY ACQ UCTON S CONS DRG-C002		: FUTURE I IN VICTRAC 532-DRG- Drawn By R.HOW	CO022. CO022. ELLS By CHER	dgn Designed E R.HOW	By VELLS N	
VIL N1A GA Z55	LEGEN File Name	APPROV PERMAN TEMPOR CONSTR			: FUTURE D IN VICTRAC 2532-DRG Drawn By R.HOW Checked J.BELC	K LAND CO022. ELLS By CHER	dgn Designed E R.HOW Ind. Reviev	By VELLS N	

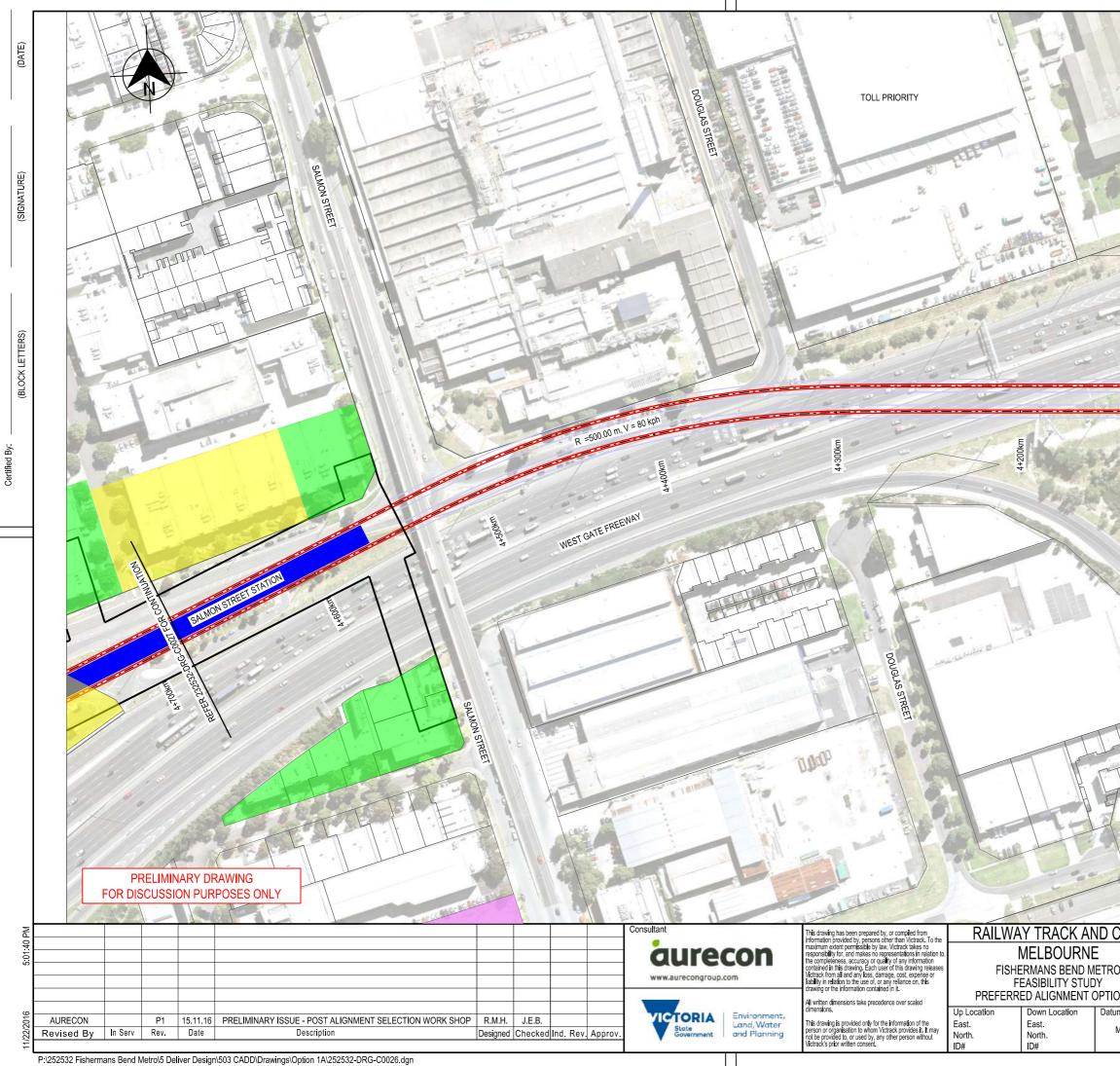


		100			-
1					
	101.		A.	1 -	
Ē	5.	1		2 -	
		AN ON		2 miles	
			and the second	2	
	atom by	S - S and	1	AT BE	
	alWAY				
IN	RUNDJERIWAY				
- VV-	7. J		ALC: NOT THE OWNER		
1					
		304.00 m, V = 50 kph			
	R	.304.00			
				- 8	
T		2+000km		OFFICIENTS	
	1	2	A		
	11-		- All		
1	100000	Contract of the	1		
	X	ta h	Harris	COTTON	
	WURUNDJERI WAY	711		1 250	
	JERIW				
	<u>F</u>				
				a day	
		1000			
	, interest	Stand I	William Martin		
			CS all a	i S	
	1 24	JAY KE		8 4	
	11.5		V.E.	1-4 E	
	LEGEND	and the second s			
	APPRO	VED PLANNING PEF	RMIT SITE		
-///	PERMA	NENT ACQUISITION	I		
10	TEMPO	RARY ACQUISITION	: FUTURE DEVELO	PMENT SITE	
		RUCTON SITE WITH	IIN VICTRACK LAND		
F 1	File Name		2532-DRG-C0023 Drawn By	.dgn Designed By	
THE A				R.HOWELLS	
/IL		rack	R.HOWELLS		
/IL		rack	R.HOWELLS Checked By J.BELCHER	Ind. Review	
	File Name 252532	2-DRG-C0023.dgn	Checked By		
/IL 1A A Z55			Checked By J.BELCHER	Ind. Review	n



P:\252532 Fishermans Bend Metro\5 Deliver Design\503 CADD\Drawings\Option 1A\252532-DRG-C0024.dgn






Ą					
	1		and the second		
		-		The second second	
		t Past	WEST GATE FI	REEWAY	
		TINUATION	1	1	
#		REFER 232532-DRG-C0025 FOR CONTINUATION			
	4+100km	ER 232532-DRG-(4+000km	
		REFE			
	1. 1			X	
				15	
H					
-	EE		Carl So	18. 372	
	LEGEND	Free	C PER		-
	PERMAI	VED PLANNING PEF NENT ACQUISITION RARY ACQUISITION		DMENT SITE	
		RUCTON SITE WITH	IIN VICTRACK LAND	dgn	
IVIL	VicT	rack	Drawn By R.HOWELLS	Designed By R.HOWELLS	
)	Els Mana		Checked By J.BELCHER	Ind. Review	
	202032	-DRG-C0026.dgn	Approved	Approval Date	1
N 1A					
MGA Z55	In Serv.	01 of 01	Drawing Number	Revision	



c. Long Plot Shortlisted Options

aurecon Leading. Vibrant. Global.




FISHERMANS BEND METRO PREFERRED ALIGNMENT - OPTION 1A COVER SHEET AND DRAWING INDEX

252532-DRG-C0019 - PREFERRED ALIGNMENT OPTION 1A (COVER SHEET) 252532-DRG-C0020 - PREFERRED ALIGNMENT OPTION 1A (SHEET 1) 252532-DRG-C0021 - PREFERRED ALIGNMENT OPTION 1A SHEET 2) 252532-DRG-C0022 - PREFERRED ALIGNMENT OPTION 1A (SHEET 3) 252532-DRG-C0023 - PREFERRED ALIGNMENT OPTION 1A (SHEET 4) 252532-DRG-C0024 - PREFERRED ALIGNMENT OPTION 1A (SHEET 5) 252532-DRG-C0025 - PREFERRED ALIGNMENT OPTION 1A (SHEET 6) 252532-DRG-C0026 - PREFERRED ALIGNMENT OPTION 1A (SHEET 7) 252532-DRG-C0027 - PREFERRED ALIGNMENT OPTION 1A (SHEET 8) 252532-DRG-C0028 - PREFERRED ALIGNMENT OPTION 1A (SHEET 9) 252532-DRG-C0029 - PREFERRED ALIGNMENT OPTION 1A (SHEET 10) 252532-DRG-C0030 - PREFERRED ALIGNMENT OPTION 1A (SHEET 11) 252532-DRG-C0031 - PREFERRED ALIGNMENT OPTION 1A (SHEET 12) 252532-DRG-C0032 - PREFERRED ALIGNMENT OPTION 1A (SHEET 13) 252532-DRG-C0033 - PREFERRED ALIGNMENT OPTION 1A (SHEET 14) 252532-DRG-C0034 - PREFERRED ALIGNMENT OPTION 1A (SHEET 15) 252532-DRG-C0035 - PREFERRED ALIGNMENT OPTION 1A (SHEET 16)

~							-		-			-	-		
H AV										Consultant		This drawing has been prepared by, or compiled from information provided by persons other than Victrack. To the	RAILWA	AY TRACK AN	ND CI
0.03.4										aure	on	information provided by, persons other than Victrack. To the maximum extent permissible by Jaw, Victrack takes no responsibility for, and makes no representations in relation to, the completeness, accuracy or quality of any information	,	MELBOURN	E
÷										www.aurecongroup.c		contained in this drawing. Each user of this drawing releases Victrack from all and any loss, damage, cost, expense or		ERMANS BEND M	
										in the second second		lability in relation to the use of, or any reliance on, this drawing or the information contained in it.		EASIBILITY STUE	
.0											_	All written dimensions take precedence over scaled dimensions.	Up Location	Down Location	Datum
501	AURECON		P1	15.11.16	PRELIMINARY ISSUE - POST ALIGNMENT SELECTION WORK SHOP	R.M.H.	J.E.B.			VICTORIA	Environment, Land, Water	This drawing is provided only for the information of the person or organisation to whom Victrack provides it. It may	East.	East.	
11/2	Revised By	In Serv	Rev.	Date	Description	Designed	Checked	dInd. Rev.	Approv.	Government	and Planning	not be provided to, or used by, any other person without	North.	North.	M
30/												Victrack's prior written consent	ID#	ID#	
	P:\Infrastructure\Pr	oject Work	\252532 - I	Fishermans	Bend Metro\3 Project Delivery\CADD\Drawings\RLS\Option 5\252532-DRG-	C0019.dgn									


PRELIMINARY DRAWING FOR DISCUSSION PURPOSES ONLY


	File Name	252	532-DRG-C0019.	dgn	
CIVIL	Vic	rack	Drawn By R.HOWELLS	Designed E R.HOW	-
0		S S	Checked By J.BELCHER	Ind. Reviev	v
	25253	2-DRG-C0019.dgn	Approved	Approval D	ate
ON 1A	Sheet No.	01 of 01			
um	In Serv.		Drawing Number		Revision
MGA Z55	Scale N.T.S.	Sheet Size A3	-		PI



P:\252532 Fishermans Bend Metro\5 Deliver Design\503 CADD\Drawings\Option 1A\252532-DRG-C0020.dgn


Â Certified






P:\252532 Fishermans Bend Metro\5 Deliver Design\503 CADD\Drawings\Option 1A\252532-DRG-C0022.dgn


	1				1		SKIS M		
27	1.11				S.			/	
	11				1	2	11	/	
4	16	11				1			
r!//					\mathbf{X}	1		5	
		1	$\langle \rangle$	\searrow	245	\parallel			
		$\langle \rangle$	>	NOLIVI					
S	14		\propto	$\langle \rangle$	LOP CONT		LETER SECTOR	40	
\mathbf{i}	165					003-94C	1280	10	
				Ľ			SEEL AILIN	у Х	
			5/		\checkmark	P	V		
						4			
1						1.1			
		M			11400p+1	×.			
1					16	E		/	
IF				\checkmark			47.		
			1		200		9		
			//	1	\wedge		3	8	
		193107	1 1 3	1 11		500			
	UNION UNION		1	1	1.			2	
	UMOS*1		11	$\langle \rangle$					
1	14005×1								
i	UNDOGATU	ł							
ł	SUNDER T								
	SUNOS*1								
	SNO25*1								
	SUNDER T								
	SUNDER T								
	SURGEST .								
	andset								
	LEGEN								
	LEGEN	APPROV							
	LEGEN	APPROV PERMAN	IENT ACQ	UISITION			PMENT SITE		
	LEGEN	APPROV PERMAN TEMPOR	IENT ACQ	QUISITION			PMENT SITE		
	LEGEN	APPROV PERMAN TEMPOR	IENT ACQ	QUISITION QUISITION	: FUTURE E IN VICTRAC	k land C0022.	dgn		
VIL	LEGEN	APPROV PERMAN TEMPOR CONSTR	IENT ACQ ARY ACQ UCTON S	DUISITION DUISITION BITE WITH 252	: FUTURE [IN VICTRAC	K LAND		Зу	
VIL	LEGEN File Name	APPROV PERMAN TEMPOR CONSTR			: FUTURE I IN VICTRAC 532-DRG- Drawn By R.HOW Checked	K LAND C0022. ELLS	dgn Designed E	By VELLS	
	LEGEN File Name	APPROV PERMAN TEMPOR CONSTR	IENT ACQ IARY ACQ UCTON S CONS DRG-C002		: FUTURE I IN VICTRAC 532-DRG- Drawn By R.HOW	CO022. CO022. ELLS By CHER	dgn Designed E R.HOW	By VELLS N	
VIL N1A GA Z55	LEGEN File Name	APPROV PERMAN TEMPOR CONSTR			: FUTURE D IN VICTRAC 2532-DRG Drawn By R.HOW Checked J.BELC	K LAND CO022. ELLS By CHER	dgn Designed E R.HOW Ind. Reviev	By VELLS N	




		100			-
1					
	101.		A.	1 -	
Ē	5.	1		2 -	
		AN ON		2 miles	
			and the second	2	
	atom by	S - S and	1	AT BE	
	alWAY				
IN	RUNDJERIWAY				
- VV-	7. J		ALC: NOT THE OWNER		
1					
		304.00 m, V = 50 kph			
	R	.304.00			
				- 8	
T		2+000km		OFFICIENTS	
	1	2	A		
	11-		- All		
1	100000	Contract of the	1		
	X	ta h	Harris	COTTON	
	WURUNDJERI WAY	711		1 250	
	JERIW				
	<u>F</u>				
				a day	
		1000			
	, interest	Stand I	William Martin		
			CS all a	i S	
	1 24	JAY KE		8 4	
	11.5		V.E.	1-4 E	
	LEGEND	and the second s			
	APPRO	VED PLANNING PEF	RMIT SITE		
-///	PERMA	NENT ACQUISITION	I		
10	TEMPO	RARY ACQUISITION	: FUTURE DEVELO	PMENT SITE	
		RUCTON SITE WITH	IIN VICTRACK LAND		
F 1	File Name		2532-DRG-C0023 Drawn By	.dgn Designed By	
THE A				R.HOWELLS	
/IL		rack	R.HOWELLS		
/IL		rack	R.HOWELLS Checked By J.BELCHER	Ind. Review	
	File Name 252532	2-DRG-C0023.dgn	Checked By		
/IL 1A A Z55			Checked By J.BELCHER	Ind. Review	n



P:\252532 Fishermans Bend Metro\5 Deliver Design\503 CADD\Drawings\Option 1A\252532-DRG-C0024.dgn





Ą					
	1		and the second		
		-		The second second	
		t Past	WEST GATE FI	REEWAY	
		TINUATION	1	1	
#		REFER 232532-DRG-C0025 FOR CONTINUATION			
	4+100km	ER 232532-DRG-(4+000km	
		REFE			
	1. 1			X	
				15	
H					
	EE		Carl So	18. 372	
	LEGEND	Free	C PER		-
	PERMAI	VED PLANNING PEF NENT ACQUISITION RARY ACQUISITION		DMENT SITE	
		RUCTON SITE WITH	IIN VICTRACK LAND	dgn	
IVIL	VicT	rack	Drawn By R.HOWELLS	Designed By R.HOWELLS	
)	Els Mana		Checked By J.BELCHER	Ind. Review	
	202032	-DRG-C0026.dgn	Approved	Approval Date	1
N 1A					
MGA Z55	In Serv.	01 of 01	Drawing Number	Revision	